

Transferring Funds Between Your STAR Ohio Accounts

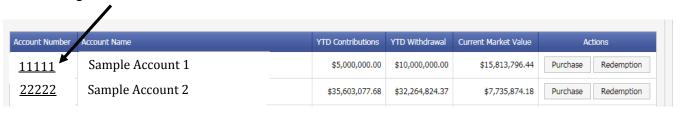
STAR Ohio participants can initiate a transfer of funds between their STAR Ohio accounts through the STAR Ohio website.

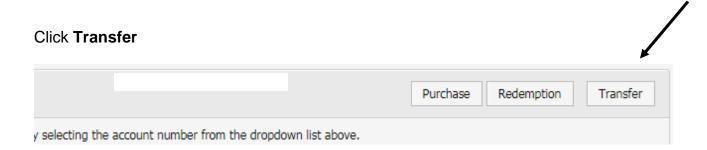
Please note:

- > Full online access is required to initiate a transfer online.
 - You must be an authorized signer to be granted full online access.
- Transfers initiated by 2:00 pm will take place the same day.
- Participants can schedule transfers online up to 14 calendar days in advance.

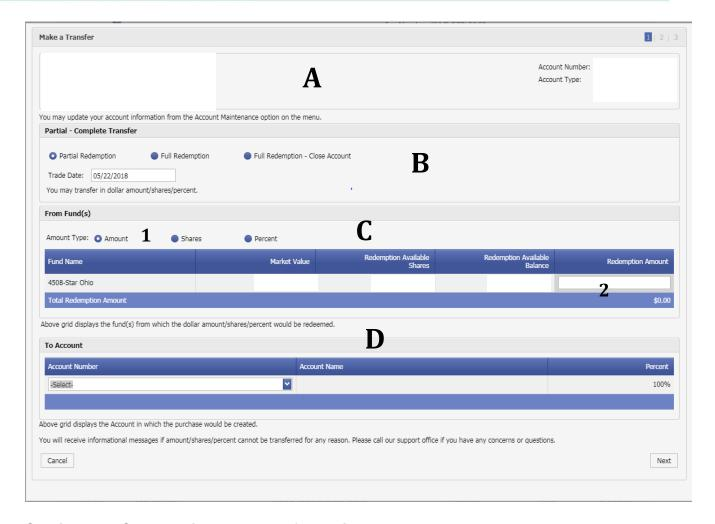
Visit **www.starohio.com** and select **STAR Ohio Login**. Log into your STAR Ohio account.

Once logged into your account, click the account number of the account you are transferring funds **from**.









Section A: STAR Ohio Account Information

Section B: Select Redemption Type and Trade Date

- Partial Redemption Withdraw a specific dollar amount.
- Full Redemption Withdraw all funds but account remains open.
- > Full Redemption-Close Account Withdraw all funds to close the account.

Please note: If you choose to close your STAR Ohio account, it cannot be reopened; a new application will be required to reinvest in STAR Ohio.

Section C: Select Transfer From Details

- 1. Set Amount Type as Amount.
- 2. Enter the Redemption Amount.

Section D: Select Transfer To Details

- Choose from the populated list of available accounts.
 - Funds can only be transferred to a linked account.



- Please contact Client Services at 800-648-7828 or info@starohio.com for assistance with linking accounts.
- > Click Next.
- > Confirm the transfer details and click **Finish**.